# PORT & COMPANY



## Port & Company<sup>®</sup> Tall Essential Fleece Crewneck Sweatshirt. PC90T

Nothing is better for relaxing than our 9-ounce favorite at a budget-friendly price.

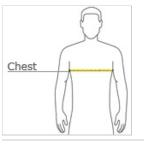
- 9-ounce, 50/50 cotton/poly fleece
- Air jet yarn for softness
- Removable tag for comfort and relabeling

#### CARE INSTRUCTIONS

Machine w ash cold, inside out, w ith like colors. Only nonchlorine bleach w hen needed. Tumble dry medium. Mediumhot iron. Do not iron decoration.



#### HOW TO MEASURE



### CHEST WIDTH


Measure under the arm and around the fullest part of the chest w ith arms dow n, keeping tape horizontal.


SIZE CHART

	LT	XLT	2XLT	3XLT	4XLT
Chest	41-43	44-46	47-49	50-53	54-57

#### COLOR INFORMATION

Please note: PMS code information is shown only when an exact match is available.















back

Safety Orange PMS 021 C

Maroon PMS 490C